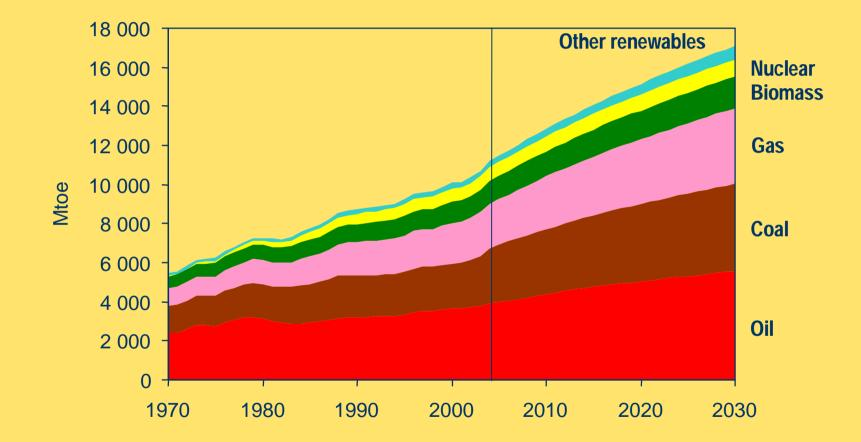


Claude Mandil Executive Director International Energy Agency

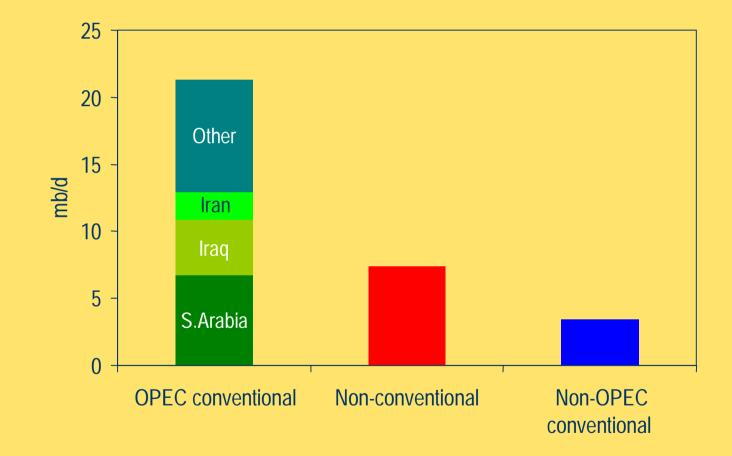


World
EnergyReference Scenario:Outlook
2006World Primary Energy Demand



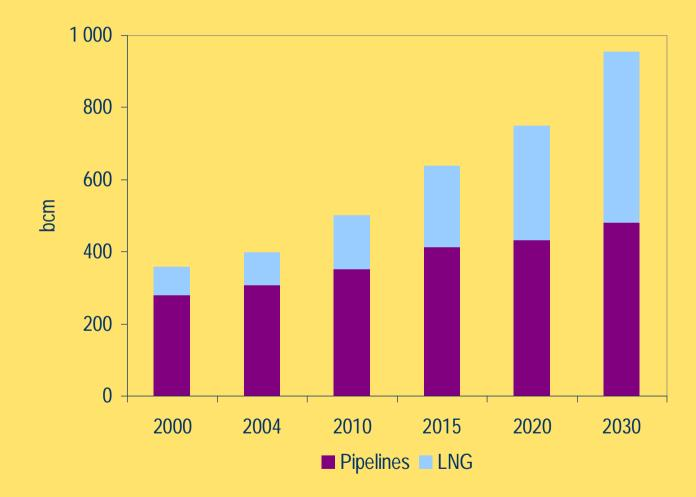
Global demand grows by more than half over the next quarter of a century, with coal use rising most in absolute terms





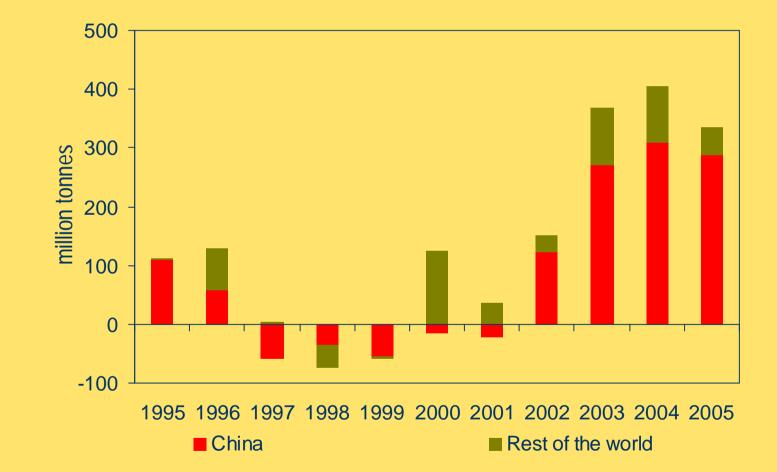
The share of OPEC in world oil supply increases sharply as conventional non-OPEC production peaks towards the middle of next decade





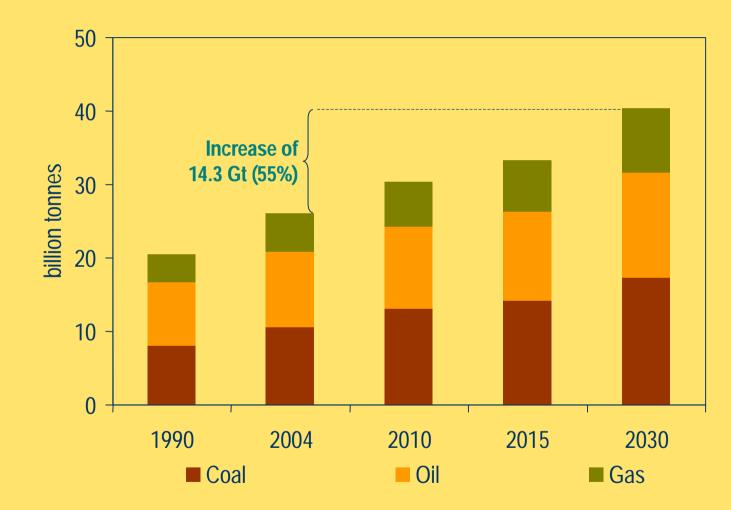
Global gas trade expands by 1.5 times, with two-thirds of the increase coming from Russia, the Middle East & North Africa – mostly as LNG © OECD/IEA - 2006





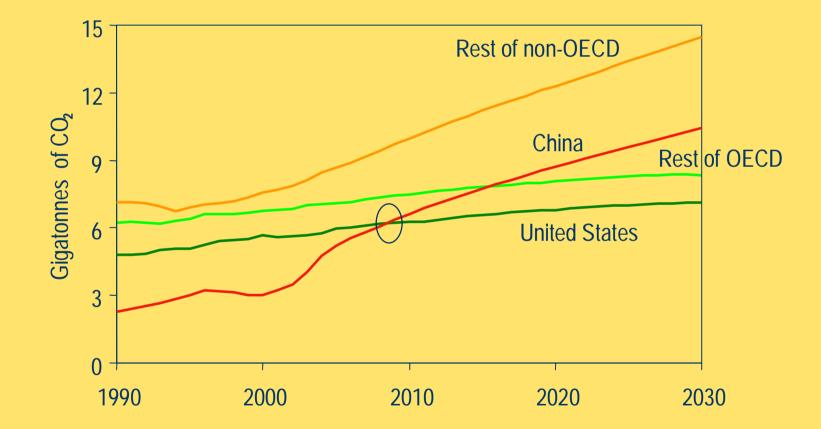
Global coal demand in the recent years has grown much faster than previously – mainly driven by China

IEEJ: November 2006 Reference Scenario: Energy-Related CO₂ Emissions by Fuel



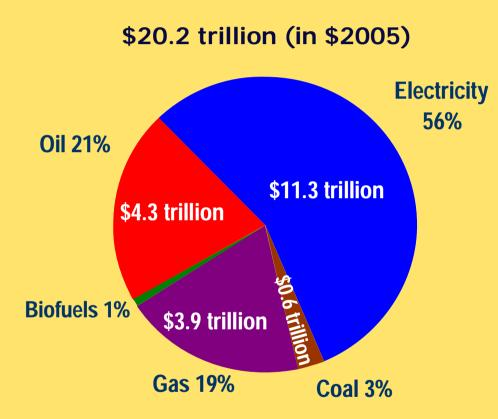
Half of the projected increase in emissions come from new power stations, mainly using coal & mainly located in China & India





China overtakes the US as the world's biggest emitter before 2010, though its per capita emissions reach just 60% of those of the OECD in 2030 © OECD/IEA - 2006

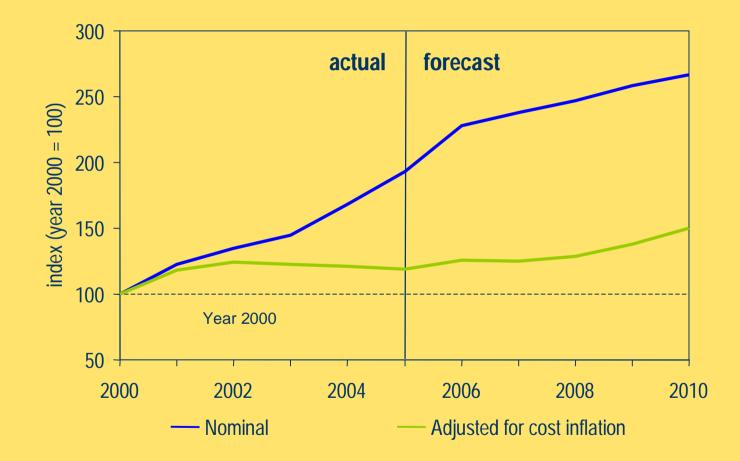




Investment needs exceed \$20 trillion – \$3 trillion more than previously projected, mainly because of higher unit costs



Global Upstream Oil & Gas Investment: Impact of Cost Inflation



Annual upstream investment doubled to \$225 billion between 2000 and 2005, but most of the increase was due to cost inflation

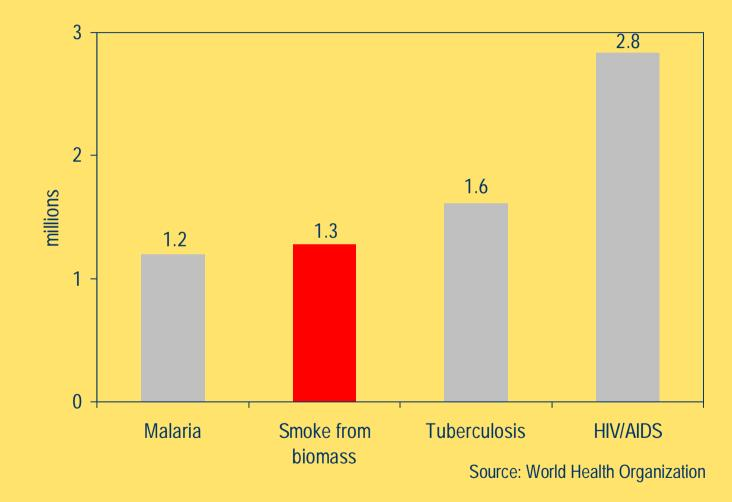
IEEJ: November 2006 Energy Poverty: Annual Deaths from Indoor Air Pollution

World

2006

lutlook

Energy



The number of people using dirty traditional biomass for cooking is set to grow from 2.5 billion now to 2.7 billion in 2030 absent new policies

The Energy Future Absent New Policies

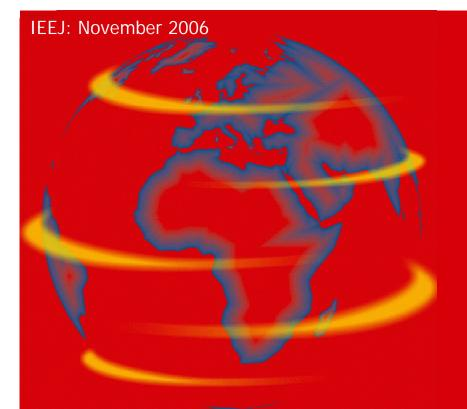
- Security of oil supply is threatened
 - □ Oil production in non-OPEC countries is set to peak
 - Production will be increasingly concentrated in a small number of countries
- Gas security is also a growing concern
 - □ Europe's production has already peaked US to follow
 - Import dependence in both regions & other key regions will grow absent new policies
- Investment over the next decade will lock in technology that will remain in use for up to 60 years

Innin

2006

lutionk

Energy

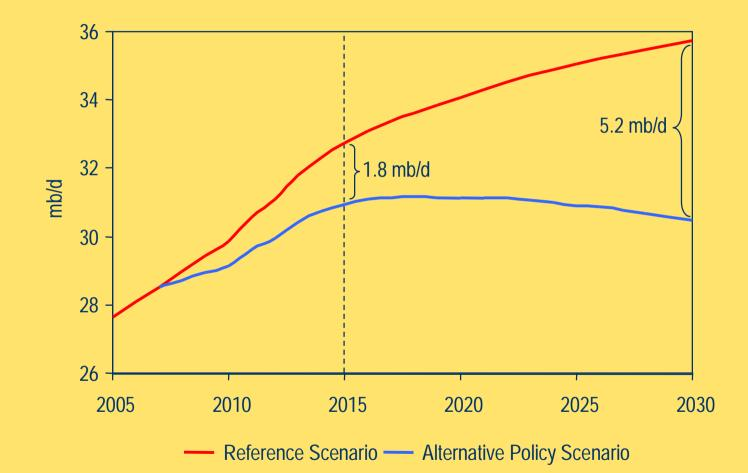


Alternative Policy Scenario

Alternative Policy Scenario: Mapping a Better Energy Future

- Analyses impact of government policies under consideration to enhance security & curb emissions
- Demonstrates that we can significantly reduce growth in energy demand & emissions and stimulate alternative energy production
 - Oil demand is reduced by 13 mb/d in 2030 equivalent to current output of Saudi Arabia & Iran
 - Oil savings in 2015 savings reach 5 mb/d
 - □ CO₂ emissions are 6.3 Gt (16%) lower in 2030 equivalent to the current emissions of US and Canada
- Delaying action by 10 years would reduce the impact on emissions in 2030 by three-quarters

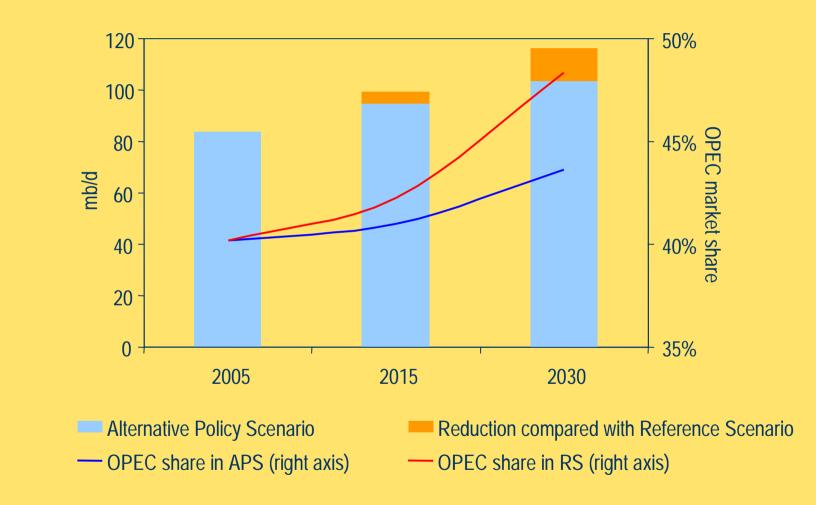
World
Energy
Dutlook
2006Alternative Policy Scenario:OECD Oil Imports



IEEJ: November 2006

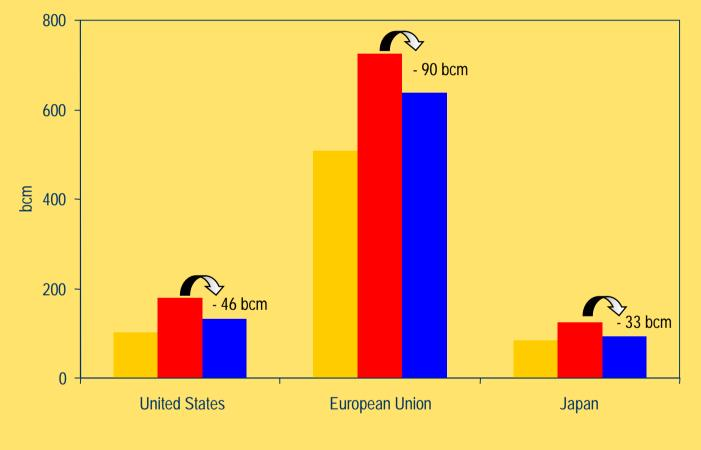
In stark contrast with the Reference Scenario, OECD oil imports level off soon after 2015 & then begin to decline

World
EnergyAlternative Policy Scenario:Outlook
2006Global Oil Supply



OPEC's share of global oil production rises from 40% now to 43% in 2030 in the APS, compared with a jump to 49% in the RS



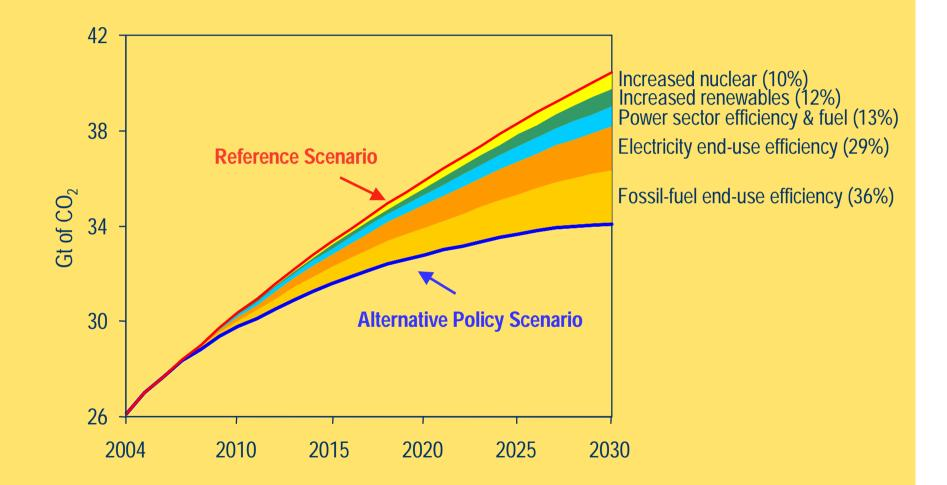


IEEJ: November 2006

2004 Reference Scenario 2030 Alternative Policy Scenario 2030

Gas imports in the main consuming regions are significantly lower in the APS compared with the RS

IEEJ: November 2006 Alternative Policy Scenario: Key Policies for CO₂ Reduction



Improved end-use efficiency accounts for over two-thirds of avoided emissions in 2030 in the APS

World

2006

Outlook

Energy

Alternative Policy Scenario : Key policies that Make a Global Difference

	Energy efficiency	Power generation
US	 Tighter CAFE standards Improved efficiency in residential & commercial sectors 	Increased use of renewables
EU	 Increased vehicle fuel economy Improved efficiency in electricity use in the commercial sector 	 Increased use of renewables Nuclear plant lifetime extensions
China	 Improved efficiency in electricity use in industry Improved efficiency in electricity use in the residential sector 	 Increased efficiency of coal-fired plants Increased use of renewables Increased reliance on nuclear

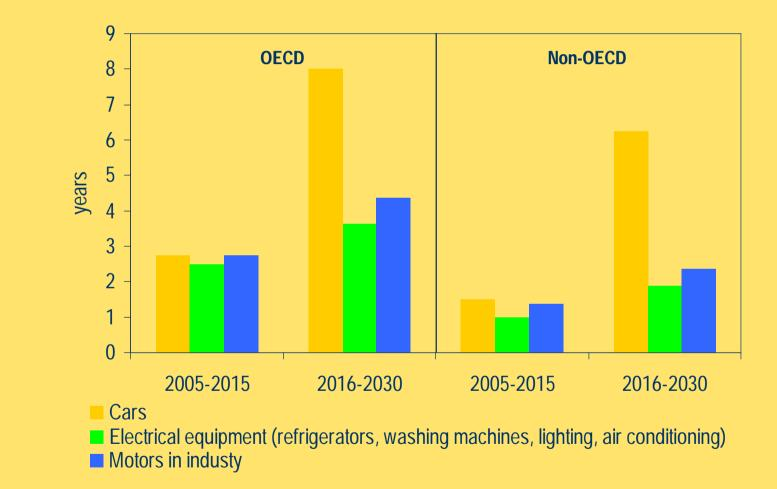
A dozen policies in the US, EU & China account for around 40% of the global emissions reduction in 2030 in the Alternative Policy Scenario © OECD/IEA - 2006

Alternative Policy Scenario: Cost Effectiveness of Policies

- Total energy investment from production to consumption is lower than in the RS
- Consumers spend \$2.4 trillion *more* in 2005-2030 in more efficient cars, refrigerators etc
- ...but \$3 trillion *less* investment is required on the supply side
 - Each \$1 invested in more efficient electrical appliances saves
 \$2.2 in investment in power plants & networks
 - Each \$1 invested in more efficient oil-consuming equipment (mainly cars) saves \$2.4 in oil imports to 2030
- The higher initial investment by consumers is more than offset by fuel-cost savings



Alternative Policy Scenario: Investment Payback Periods



The payback periods of new policies are very short, especially in non-OECD countries for policies introduced before 2015

© OECD/IEA - 2006

World

2006

Outlook

Energy

Renewed Interest in Nuclear Power

- Growing concerns over energy security, surging fossil-fuel prices & rising carbon emissions
- Positive aspects of nuclear power
 - proven technology for large-scale baseload electricity generation
 - □ reduce dependence on imported gas
 - □ no emissions of greenhouse gases or local pollutants
 - produces electricity at competitive & stable cost
 - uranium resources abundant & widespread
- But governments need to play a stronger role in facilitating investment where nuclear is accepted

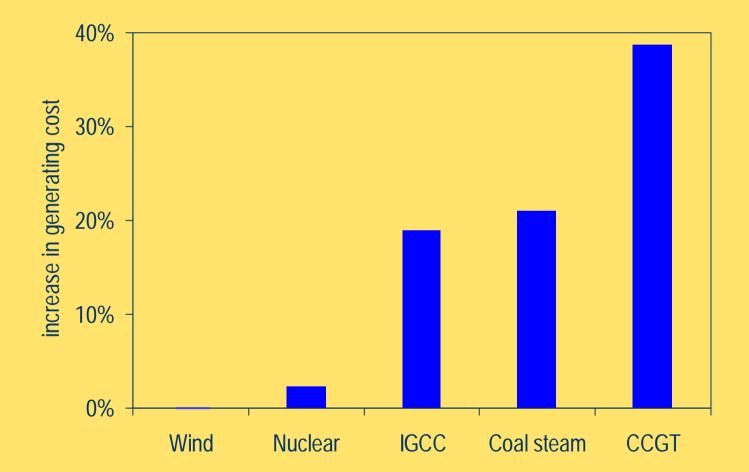
Innin

2006

lutinnk

Enerau

World
Energy
Dutlock
2006Impact of a 50% Increase in Fuel Price
on Generating Costs

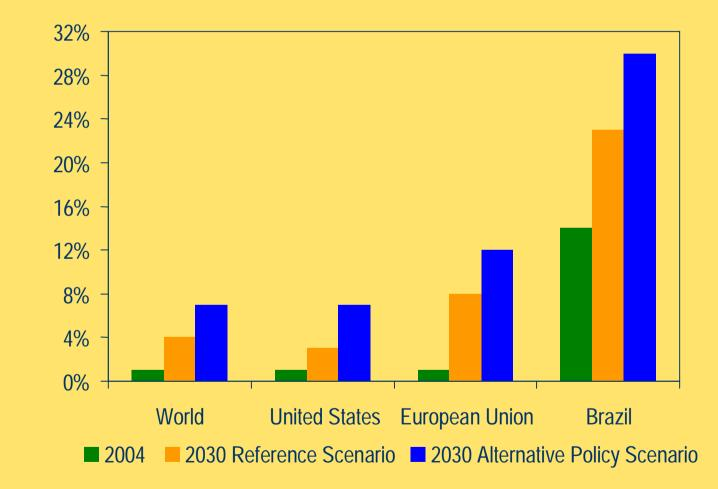


Nuclear generating costs are far less sensitive to fuel price increases than gas or coal plants

Outlook for Biofuels

- Interest in biofuels is soaring
- Biofuels can help address growing energy security & climate change threats by:
 - □ Increasing diversity of geographic & fuel sources
 - Lowering greenhouse-gas emissions depending on how they are produced
- Higher oil prices have made biofuels more competitive, but further cost reductions are needed
- Availability of arable land will constrain biofuels potential medium term
- Long-term prospects hinge on new technology

World
Energy
Dutlook
2006IEEJ: November 2006Share of Biofuels in Road-Transport
Fuel Consumption



Biofuels are set to play a much larger role in meeting world roadtransport fuel demand

- On current trends, we are on course for an unstable, dirty & expensive energy future
- In response, urgent government policy action is required in two key areas:
 - Promoting energy investment
 - Promoting energy efficiency
- In addition to improving energy security and the environment, these policies also make economic sense
- The *WEO* sets out the essential first steps on a path towards a clean, clever and competitive energy future
- For a truly sustainable energy system, technological breakthroughs will also be needed